The compact design of these valves make them a popular choice for manual or mechanical operation and their modular construction permit different operators to be fitted to the actuator and return assemblies.

The Midget and Intermediate valves are designed to have balanced forces across the spool so that 3/2 valves can be piped normally open or normally closed by changing the inlet supply from port 1 to port 3.

- B 43 1/8" ported, B53 1/4 ported
- Manual and mechanical operation
- Stainless steel spools
- Viton seals
- 3/2, 5/2, 3/3 and 5/3 versions.
- Integral mounting holes

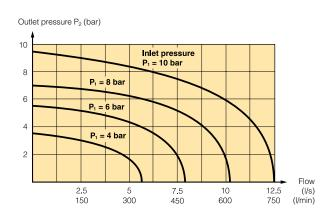


Operating information Material specification Spool valves Valve body Aluminium Type Body ported Style Spool Stainless steel G1/8 & G1/4 Seal spacers Port size Zinc die cast Mounting Any plane Seals Viton Vacuum to 10 bar Pressure range Spring housing Nylon Temperature range -10°C to +80°C Spring Zinc plated Flow acc. (to ISO 6358) End covers Zinc die cast Midget B43 series Intermediate B53 series Zinc die cast Actuators c = 1.13 NI/s x bar c = 3.69 NI/s x barEnd cover screws Zinc plated b = 0.36b = 0.33Working medium, air quality Qn = 5.5 l/sQn = 17.5 l/sQmax = 29 I/sQmax = 9.0 l/sWorking medium: Dry, filtered compressed air to

Flow characteristics

Flow capacities in accordance with ISO 6358 The flow curves shown below are typical.

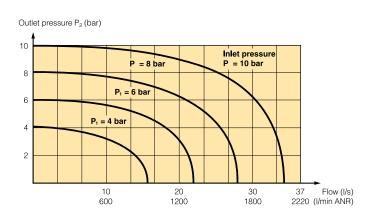
Midget B43 series valves



Cv = 0.24

Cv = 1.02

Intermediate B53 series valves



ISO 8573-1 class 3.4.3.



Midget mechanically operated valves, B43 series - G1/8

Symbol	Туре	Actuator Button	Return	Operating force at 6 bar, N	Order code
$=$ $\begin{bmatrix} 2 \\ 1 \end{bmatrix}$ $\begin{bmatrix} 2 \\ 3 \end{bmatrix}$ $\begin{bmatrix} 1 \end{bmatrix}$	3/2	Plunger	Spring	36	B43003CS
- 1 1 10	3/2	Plunger	Air	14	B43003CP
=\\ \\\\\\\\\\\\\\\\\\\\\\\\\\\\\\\\\\	5/2	Plunger	Spring	36	B43004CS
4 2 5 1 3 12	5/2	Plunger	Air	14	B43004CP
⊙= 1 2 www 3 1 1 www	3/2	Roller Lever	Spring	20	B43003RS
□ 2 - 3 1 10	3/2	Roller Lever	Air	7	B43003RP
⊙=\\\\\\\\\\\\\\\\\\\\\\\\\\\\\\\\\\\\	5/2	Roller Lever	Spring	20	B43004RS
⊙=\(\frac{4}{5} \frac{2}{13} \frac{1}{12} \rightarrow \frac{4}{13} \frac{2}{12} \rightarrow \frac{4}{13} \	5/2	Roller Lever	Air	7	B43004RP
2 mm	3/2	One way lever	Spring	20	B43003RTS
2 3 1 10	3/2	One way roller lever	Air	7	B43003RTP
4 2 mm	5/2	One way roller lever	Spring	20	B43004RTS
4 2 5 1 3 12	5/2	One way roller lever	Air	7	B43004RTP

Intermediate mechanically operated valves, B53 series - G1/4

Symbol	Туре	Actuator Button	Return	Operating force at 6 bar, N	Order code
= Ž 3 T	3/2	Plunger	Spring	53	B53003CS
2 	3/2	Plunger	Air	27	B53003CP
=\\\\\\\\\\\\\\\\\\\\\\\\\\\\\\\\\\\\\	5/2	Plunger	Spring	53	B53004CS
- 1 1 2 - 5 1 3 12	5/2	Plunger	Air	27	B53004CP
	3/2	Roller	Spring	53	B53003RS
©	3/2	Roller	Air	27	B53003RP
○ T 1 3 MWM	5/2	Roller	Spring	53	B53004RS
⊙=\\\\\\\\\\\\\\\\\\\\\\\\\\\\\\\\\\\\	5/2	Roller	Air	27	B53004RP

Midget manually operated valves, B43 series - G1/8

Symbol	Туре	Actuator Button	Return	Operating force at 6 bar, N	Order code
(FILE)W	3/2	Black	Spring	36	B43003BXS
	3/2	Black	Button	13	B43003HXS
(=\frac{4 \cdot 2}{513}\text{ww}	5/2	Black	Spring	36	B43004BXS
4 2 5 1 3 14	5/2	Black	Button	13	B43004HXS
2 	3/2	Black	Air	13	B43003BXP
2 	3/2	Black	Air or Button	13	B43003HXP
4 2 5 1 3 14	5/2	Black	Air	13	B43004BXP
\$\frac{4}{513} \frac{2}{14}\$	5/2	Black	Air or Button	13	B43004XHP
	3/2	Lock down leve	Spring r	9	B43003LS
### ### ##############################	3/2	Lock down leve	Spring r	9	B43004LS
Ž 10	3/2	Lock down leve	Air r	3	B43003LP
513 12	3/2	Lock down leve	Air r	3	B43004LP

Intermediate manually operated valves, B53 series - G1/4

Symbol	Туре	Actuator Button	Return	Operating force at 6 bar, N	Order code
u∏.w	3/2	Black	Spring	53	B53003HXS
	3/2	Black	Button	27	B53003HX
2 3 1 10	3/2	Black	Air	27	B53003HXP
(☐ _т	5/2	Black	Spring	53	B53004HXS
### 2 mm m	5/2	Black	Button	27	B53004HX
# 2 513 14	5/2	Black	Air	27	B53004HXP
4 2 1 1 1 1 1 1 1 1 1 1 1 1 1 1 1 1 1 1	5/3	Button closed centrer position	Button self centring	13	B53005HXX
\$\\\\\\\\\\\\\\\\\\\\\\\\\\\\\\\\\\\\\	5/3	Button vented centrer position	Air self centring	13	B53004HXY
4 2 1 1 1 1 1 1 1 1 1 1 1 1 1 1 1 1 1 1	5/3	Button pressurised centrer position	Air self centring	13	B53004HXZ



Midget & Intermediate Valves B43/53 Series

Intermediate lever operated valve, B53 series - G1/4

Symbol	Туре	Actuator Button	Return	Operating force at 6 bar, N	Order code
/ mw	3/2	Lever	Spring	14	B53003LS
Z 3 1 10	3/2	Lever	Air	9	B53003LP
	3/2	Lever	Lever	9	B53003LT
#	3/3	Lever closed centre position	Lever	9	B53003L
2 1 1 1 1 1 1 1 1 1 1 1 1 1 1 1 1 1 1 1	3/3	Lever closed centre position	Lever self centring	14	B53003LX
$ \begin{array}{c c} & 4 & 2 \\ \hline & 5 & 1 & 3 \end{array} $	5/2	Lever	Spring	14	B53004LS
51312	5/2	Lever	Air	14	B53004LP
\$\frac{4}{5}\frac{2}{13}\$	5/2	Lever	Lever	14	B53004LT
4 2 1 1 1 1 1 1 1 1 1 1 1 1 1 1 1 1 1 1 1	5/3	Lever closed centre position	Lever held in three position	9 s	B53004L
4 2 513	5/3	Lever vented centre position	Lever held in three position	9 s	B53004LW
######################################	5/3	Lever pressurised centre position	Lever held in three position	9 s	B53004LN
4 2 1 1 1 1 1 1 1 1 1 1 1 1 1 1 1 1 1 1	5/3	Lever closed centre position	Lever self centring	14	B53004LX
\$\frac{1}{513} \frac{1}{513} \frac{1}{513}	5/3	Lever vented centre position	Lever self centring	14	B53004LY
	5/3	Lever pressurised centre position	Lever self centring	14	B53004LZ

Mounting kit



Panel mounting kit

M53004L-10A

Kit includes panel plate and M5 counter sunk head screws

Midget foot operated valves, B43 series - G1/8

Symbol	Type	Actuator Button	Return	Operating force at 6 bar, N	Order code
Z	3/2	Foot pedal	Spring	16	B43003FS
4 2 mw	5/2	Foot pedal	Spring	16	B43004FS

Intermediate foot operated valves, B53 series - G1/4

Symbol	Туре	Actuator Button	Return	Operating force at 6 bar, N	Order code
Single pedal	operat	ed			
	3/2	Foot pedal	Spring	95	B53003FS
4 2 www	5/2	Foot pedal	Spring	95	B53004FS
Rocker peda	opera	ited			
<u> </u>	3/2	Foot pedal	Foot pedal	18	B53003G
→ 1 2 mm = 1 3 mm =	5/2	Foot pedal	Foot pedal	18	B53004G
4 2 513	5/3	Foot pedal closed centre position	Foot pedal self centring	18	B53004GX
	5/3	Foot pedal vented centre position	Foot pedal self centring	18	B53004GY
4 2 1 1 1 1 1 1 1 1 1 1 1 1 1 1 1 1 1 1	5/3	Foot pedal pressurised centre position	Foot pedal self centring	18	B53004GZ

Accessories



Foot guard kit

3117





All 3/2 type B43 & B5/3 valves can be connected either as normally closed 3/2 valve (NC) or normally open 3/2 valve (NO) as required, by connecting the primary air supply to port 1 or port 3



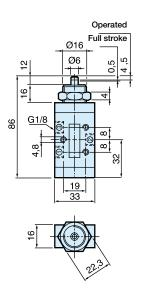
Dimensions, G1/8 ported spool valves

All dimensions in mm unless otherwise stated

Mechanically operated valves

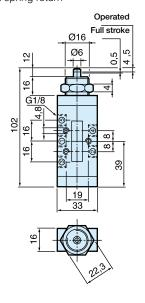
3/2 valves

Plunger operated spring return



5/2 valves

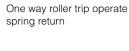
Plunger operated spring return

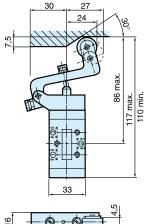


3/2 valves

Roller operated spring return

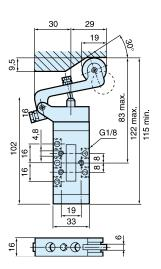
106 max. 99 min.



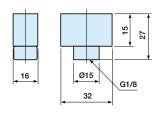


5/2 valves

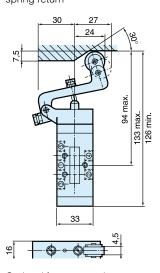
Roller operated spring return



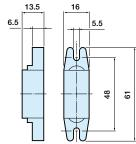
Air Pilot Return



One way roller trip operate spring return



Optional foot mounted -Spring return housing





Dimensions, G1/8 ported spool valves

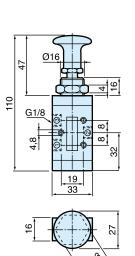
All dimensions in mm unless otherwise stated

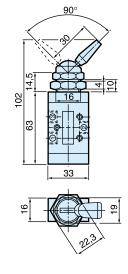
Manually operated valves

3/2 valves

Button operated spring return or button returned

Lock down lever operated spring return

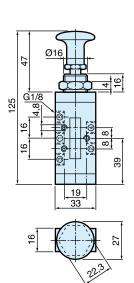


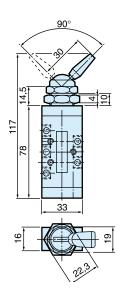


5/2 valves

Button operated spring return or button returned

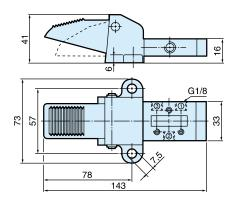
Lock down lever operated spring return





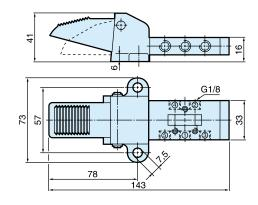
3/2 valves

Foot pedal operated spring return

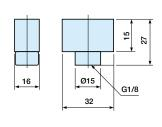


5/2 valves

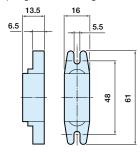
Foot pedal operated spring return







Optional foot mounted -Spring return housing





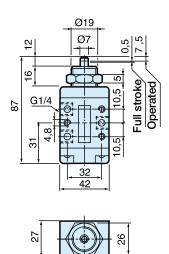
Dimensions, G1/4 ported spool valves

All dimensions in mm unless otherwise stated

Mechanically operated valves

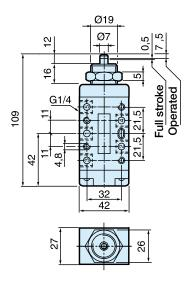
3/2 valves

Plunger operated spring return



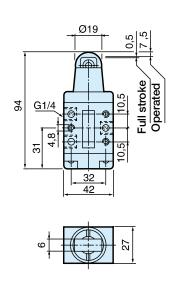
5/2 valves

Plunger operated spring return



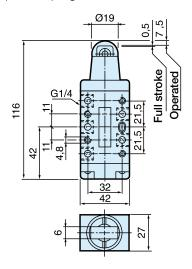
3/2 valves

Roller operated spring return

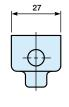


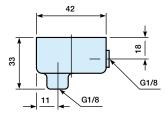
5/2 valves

Roller operated spring return



Air Pilot Return







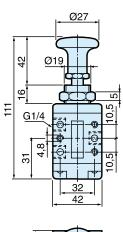
Dimensions, G1/4 ported spool valves

All dimensions in mm unless otherwise stated

Manually operated valves

3/2 valves

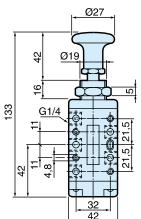
Button operated spring return or button returned

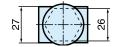




5/2 valves

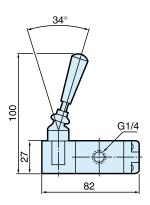
Button operated spring return or button returned

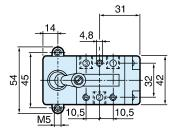




3/2 valves

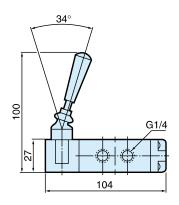
Lever operated

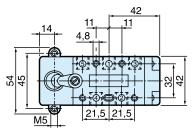




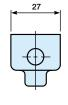
5/2 valves

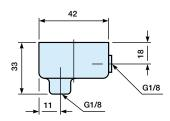
Lever operated





Air Pilot Return







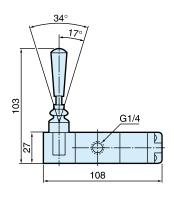
Dimensions, G1/4 ported spool valves

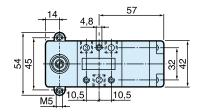
All dimensions in mm unless otherwise stated

Manually operated valves

3/3 valves (Self centring)

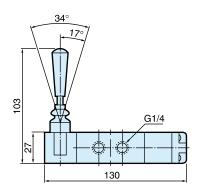
Lever operated

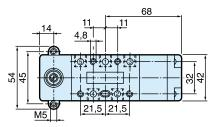




5/3 valves (Self centring)

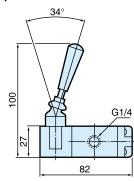
Lever operated

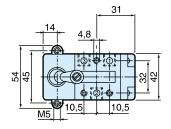




3/3 valves (3 positions)

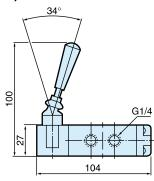
Lever operated

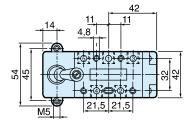




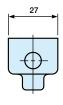
5/3 valves (3 positions)

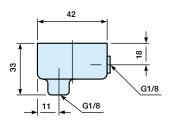
Lever operated





Air Pilot Return







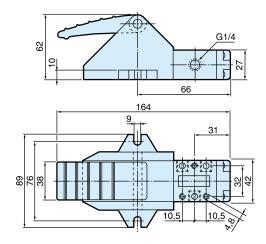
Dimensions, G1/4 ported spool valves

All dimensions in mm unless otherwise stated

Manually operated valves

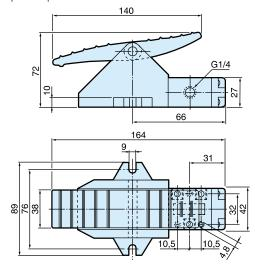
3/2 valves

Foot pedal operated spring return



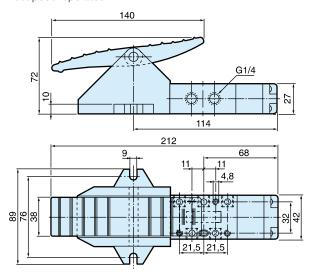
3/2 valves

Foot pedal operated



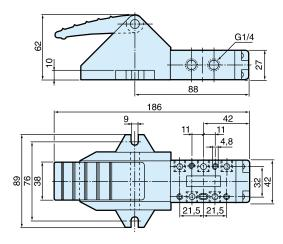
5/3 valves

Foot pedal operated



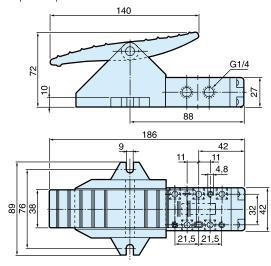
5/2 valves

Foot pedal operated spring return

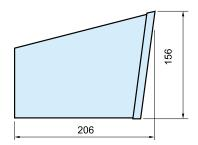


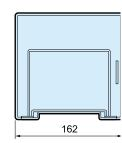
5/2 valves

Foot pedal operated



Foot guard kit 3117







Service and Replacement Parts

B43 Series Manually Operated Valves

Order code	Actuator	Replacement actuator	Repair kit	
B43003BXS	Button	— 43004BX-100		
B43004BXS	Button	43004DA-100	Dadwasal	
B43004HXS	Button, Push/Pull	43004H-100	Body seal 43007A	
B43003LS	Lockdown lever	— 43004L-200		
B43004LS	Lockdown lever	— 43004L-200		

B53 Series Manually Operated Valves

Order code	Actuator	Replacement actuator	Repair kit
B53003HXS	Button		
B53004HXS	Button		
B53003HX	Button, Push/Pull		
B53004HX	Button, Push/Pull	53004HX-100	Body seal
B53004HXX	Button, Self centring		53007
B53004HXY	Button, Self centring		
B53004HXZ	Button, Self centring		
B53003FS	Foot	53004F-100	
B53004FS	Foot	330041 - 100	
B53003LS	Lever	53004L-198	Body seal
B53004LS	Lever	33004L-190	
B53003LT	Lever, 2 positions	53004L-196	
B53004LT	Lever, 2 positions	33004L-190	
B53004L	Lever, 3 positions	53004L-100	Lever kit
B53004LW	Lever, 3 positions	33004L-100	53004L-300R
B53004LX	Lever, Self centring	53004L-198	
B53004LY	Lever, Self centring	JJ004L-190	



Order code	Actuator	Replacement actuator	Repair kit
B43003CS	Plunger	— 43004C-100	
B43004CS	Plunger	100010-100	Body seal
B43003RS	Roller Lever	— 43004R-200	43007A
B43004RS	Roller Lever	— 400041 1-200	

B53 Series Mechanically Operated Valves

Order code	Actuator	Replacement actuator	Repair kit
B53003CS	Plunger	— 53004C-100	
B53004CS	Plunger	330040-100	Body seal
B53003RS	Roller	53004R-100	53007
B53004RS	Roller	3300411-100	









